Features

- Low in height, suitable for thin equipment
- · Ceramic package and metal lid assures high reliability
- Tight tolerance and stability available

Applications

- · High density applications
- · Modem, communication and test equipment
- PMCIA, wireless applications

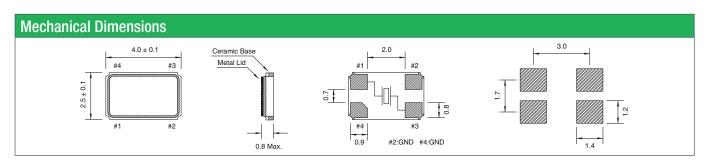




General Specifications					
Frequency Range		12.000 to 52.000MHz			
Mode of Oscillation	Fundamental	12.000 to 52.000MHz			
Frenquency Tolerance at 25°C		±10 to ±30ppm (±30ppm standard)			
Frequency Stability over Temp	erature Range	See Stability vs. Temperature Table			
Storage Temperature		-55 to +125°C			
Aging per Year		±3ppm max.			
Load Capacitance C _L		10 to 32pF and Series Resonance			
Shunt Capacitance C ₀		5.0pF max.			
Equivalent Series Resistance (ESR)		See ESR Table			
Drive Level		100μW max.			
Insulation Resistance (M Ω)		500 at 100Vdc ±15Vdc			

Equivalent Series Resistance (ESR)					
Frequency Range - MHz	Mode of Operation				
12.000 to 15.000	80	Fundamental			
15.100 to 20.000	60				
20.100 to 30.000	40				
30.100 to 52.000	30				

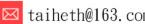
Frequency Stability vs. Temperature						
Operating Temperature	±10ppm	±20ppm	±30ppm	±50ppm	±100ppm	
-20°C - +70°C	0	0	0	0	0	
-40°C - +85°C	0*	0	•	0	0	
-40°C - +105°C	-	-	-	0	0	
-40°C - +125°C	-	-	-	-	0	
*Operating Temperature -30 to +80°C		*Operating Temperature -30 to +80°C ● standard ○ available				

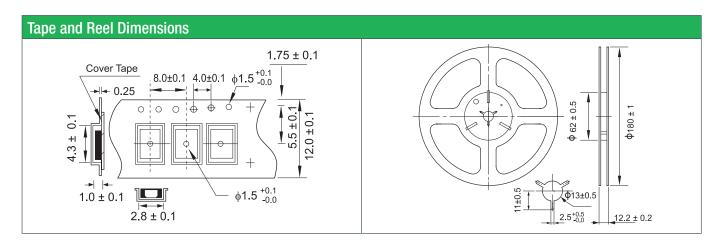


Part N	Part Numbering Guide								
Qantek Code	Package	Nominal Frequency (in MHz)	Vibration Mode	Load Capacitance	Operating Tem- perature Range	Frequency Tolerance	Frequency Stability	Automotive Indicator	Packaging
Q = Qantek	C4A = 2.5x4.0 4-Pad SMD	7 digits including the decimal point (f.ie. 12.0000)	F = AT-Fund	S = Series 08 = 8pF 12 = 12pF 18 = 18pF 20 = 20pF etc.	A = -20 to +70°C B = -40 to +85°C C = -40 to +105°C D = -40 to +125°C	1 = ±10ppm 2 = ±20ppm 3 = ±30ppm 5 = ±50ppm 0 = ±100ppm	1 = ±10ppm 2 = ±20ppm 3 = ±30ppm 5 = ±50ppm 0 = ±100ppm	not available	M = 250pcs Tape&Reel R = 1000pcs Tape&Reel
Example: QC4A12.0000F12B33R bold letters = recommended standard specification					ded standard specification				









Marking Code Guide

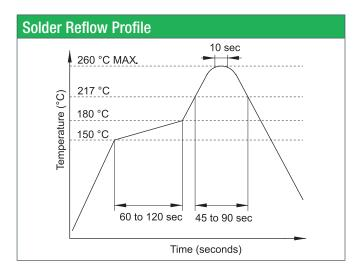
Contains frequency, Qantek manufacturing code, production code (month and year) and load capacitance.

Month Codes					
January	Α	July	G		
February	В	August	Н		
March	С	September	I		
April	D	October	J		
May	Е	November	К		
June	F	December	L		

Year	Year Codes						
2013	3	2014	4	2015	5		
2016	6	2017	7	2018	8		

Load Capacitance Code in pF						
pF	PN Code	pF	PN Code			
12	Α	20	F			
18	В	22	G			
8	С	30	Н			
10	D	32	I			
16	Е	S	S			

Example: First Line: 12.000 (Frequency) Second Line: QA5A (Qantek - January - 2015 - 12 pF)



Environmental Specifications				
Mechanical Shock	MIL-STD-202, Method 213, C			
Vibration	MIL-STD-202, Method 201 & 204			
Thermal Cycle	MIL-STD, Method 1010, B			
Gross Leak	MIL-STD-202, Method 112			
Fine Leak	MIL-STD-202, Method 112			

All specifications are subject to change without notice.





