#### **Features**

- Low in height, suitable for thin equipment
- Ceramic package and metal lid assures high reliability
- Tight tolerance and stability available

# **Applications**

- · High density applications
- · Modem, communication and test equipment
- PMCIA, wireless applications
- · Automotive applications

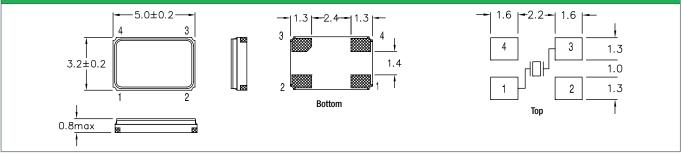


General Specifications								
Frequency Range		8.000 to 160.000MHz						
Mode of Oscillation	Fundamental	8.000 to 52.000MHz						
	Third Overtone	40.000 to 160.000MHz						
Frenquency Tolerance at 25°C	;	$\pm 10$ to $\pm 30$ ppm ( $\pm 30$ ppm standard)						
Frequency Stability over Temp	erature Range	See Stability vs. Temperature Table						
Storage Temperature		-55 to +125°C						
Aging per Year		±3ppm max.						
Load Capacitance $C_L$		10 to 32pF and Series Resonance						
Shunt Capacitance Co		7.0pF max.						
Equivalent Series Resistance (	(ESR)	See ESR Table						
Drive Level		100µW max.						
Insulation Resistance ( $M\Omega$ )		500 at 100Vdc ±15Vdc						

Equivalent Series Resistance (ESR)								
Frequency Range - MHz	$\Omega$ max.	Mode of Operation						
8.000 to 10.000	100	Fundamental						
10.100 to 15.000	80							
15.100 to 25.000	50							
25.100 to 30.000	40							
30.100 to 52.000	35							
40.000 to 52.000	100	Third Overtone						
52.100 to 80.000	100							
80.100 to 160.000	80							

Frequency Stability vs. Temperature									
Operating Temperature	±10ppm	±20ppm	±30ppm	±50ppm	±100ppm				
-20 to +70°C	0	0	0	0	0				
-40 to +85°C	0*	0	•	0	0				
-40 to +105°C	-	-	-	0	0				
-40 to +125°C	-	-	-	-	0				
*Onerating Temperature -30 to +80°C									

## **Mechanical Dimensions**

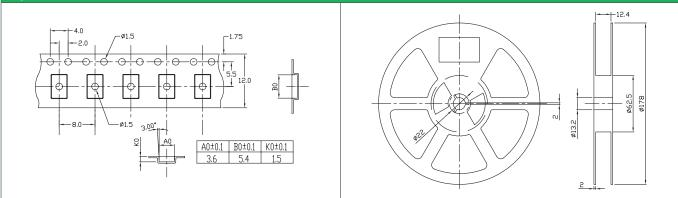


## Part Numbering Guide

Qantek Code	Package	Nominal Frequency (in MHz)	Vibration Mode	Load Capacitance	Operating Tempe- rature Range	Frequency Tolerance	Frequency Stability	Automotive Indicator	Packaging
Q = Qantek	C5A = 3.2x5.0 4-Pad SMD	7 digits including the decimal point (f.ie. 12.0000)	F = AT-Fund	S = Series  08 = 8pF  12 = 12pF  18 = 18pF  20 = 20pF etc.	A = -20 to +70°C B = -40 to +85°C C = -40 to +105°C D = -40 to +125°C	$1 = \pm 10$ ppm $2 = \pm 20$ ppm $3 = \pm 30$ ppm $5 = \pm 50$ ppm $0 = \pm 100$ ppm	$1 = \pm 10$ ppm $2 = \pm 20$ ppm $3 = \pm 30$ ppm $5 = \pm 50$ ppm $0 = \pm 100$ ppm	A = AEC-Q200	M = 250pcs Tape&Reel R = 1000pcs Tape&Reel
Example: QC5A12.0000F12B33R bold letters = recommended standard specification									



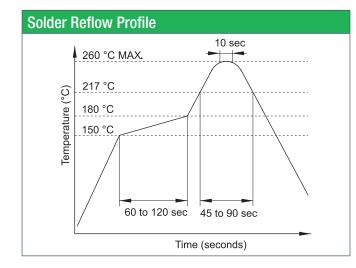
### **Tape and Reel Dimensions**



#### **Marking Code Guide**

Contains frequency, Qantek manufacturing code, production code (month and year) and load capacitance.

Codes			Yea	Year Codes				Load Capacitance Code in pF				۱ pF		
А	July	G	2013	3	3	2014	4	2015	5		pF	PN Code	pF	PN Code
В	August	Н	2016	6	6	2017	7	2018	8		12	А	20	F
С	September	1									18	В	22	G
D	October	J									8	С	30	н
E	November	К									10	D	32	I
F	December	L									16	E	S	S
	A B C	AJulyBAugustCSeptemberDOctoberENovember	AJulyGBAugustHCSeptemberIDOctoberJENovemberK	AJulyG2013BAugustH2016CSeptemberIDOctoberJENovemberK	AJulyGBAugustHCSeptemberIDOctoberJENovemberK	AJulyG20133BAugustH20166CSeptemberIDOctoberJENovemberK	AJulyGBAugustHCSeptemberIDOctoberJENovemberK	AJulyGBAugustHCSeptemberIDOctoberJENovemberK	AJulyGBAugustHCSeptemberIDOctoberJENovemberK	A       July       G       2013       3       2014       4       2015       5         B       August       H       2016       6       2017       7       2018       8         C       September       I         D       October       J         E       November       K	A       July       G       2013       3       2014       4       2015       5         B       August       H       2016       6       2017       7       2018       8         C       September       I         D       October       J         E       November       K	AJulyG201332014420155pFBAugustH20166201772018812CSeptemberIDOctoberJENovemberK	AJulyG201332014420155BAugustH20166201772018812ACSeptemberIDOctoberJENovemberK	AJulyG201332014420155BAugustH20166201772018812A20CSeptemberIDOctoberJENovemberK



Environmental Specifications							
Mechanical Shock	MIL-STD-202, Method 213, C						
Vibration	MIL-STD-202, Method 201 & 204						
Thermal Cycle	MIL-STD, Method 1010, B						
Gross Leak	MIL-STD-202, Method 112						
Fine Leak	MIL-STD-202, Method 112						
Fine Leak	MIL-STD-202, Method 112						

All specifications are subject to change without notice.

